

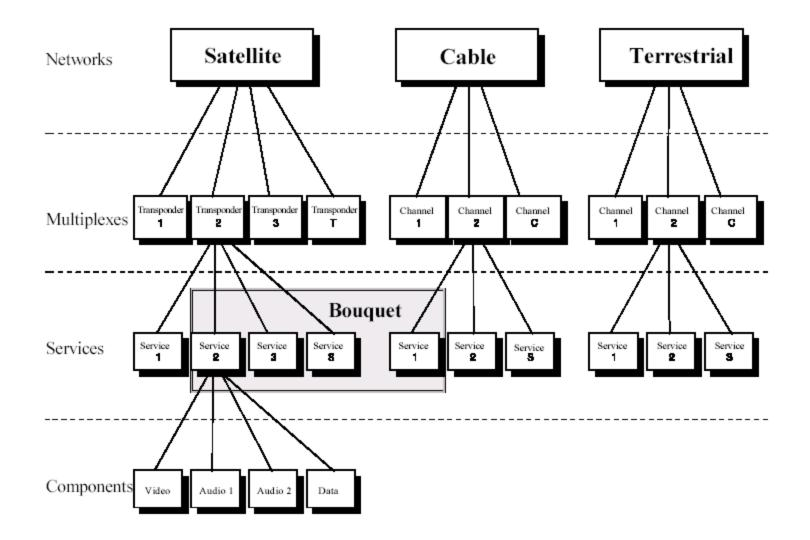
Lecture 4

Digital television

The DVB transport stream

- The need for a general transport stream
- DVB overall stream structure
- The parts of the stream
 - Transport Stream (TS)
 - Packetized Elementary Stream (PES)
 - Program Specific Information (PSI -> ESG)

Digital broadcasting, service delivery model



ademi

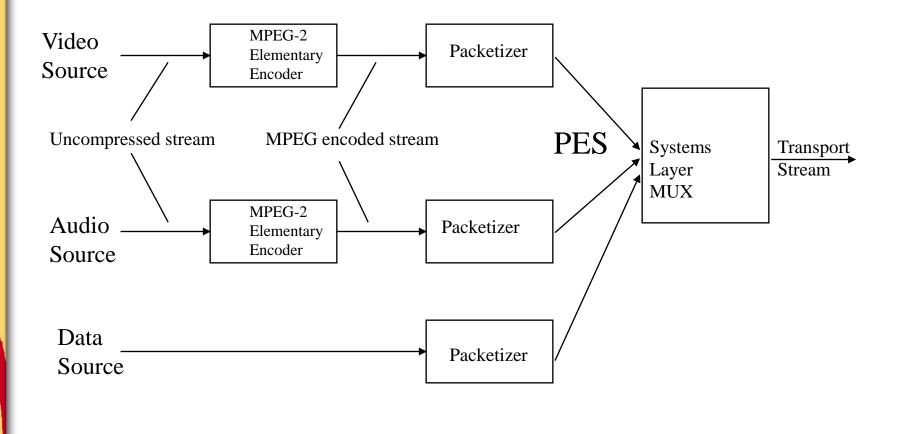


Standards

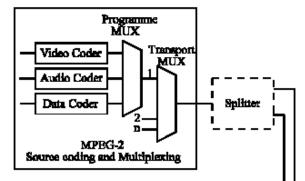
- MPEG standard (ISO-13818-1) defines ways of multiplexing more than one stream (video, audio and data) in order to produce one program
- Used by -
 - DVB
 - DVD
 - HDTV
- Provides basic framework for integrated video, audio and data services
- ETS 300 486 gives PSI documentation (for DVB)



MPEG-2 Systems Layer (Transport Stream)







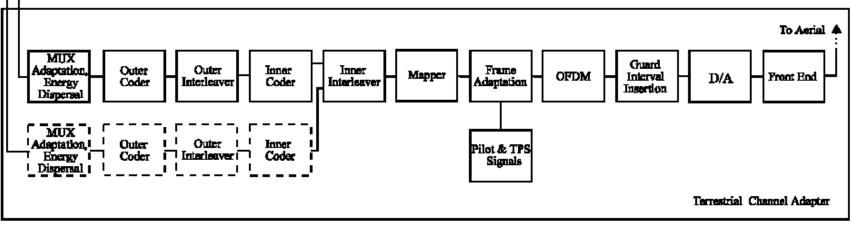
DVB transmitter

- A program consists of one or more elementary streams, which may or may not be MPEG encoded
- Possible to have streams with private data
 - 2 schemes for the multiplexing process
 - Program Stream

•

- Transport Stream

FEC – Forward Error Correction





Program Stream

- Primarily intended for storage and retrieval from storage media
- Grouping of video, audio, and data elementary streams that have a common time base
- Each program stream consists of only one program
- Useful in error free environments
 - Large packet size
 - Packets size may be variable (hard for decoder to predict start and end of packets)
- DVD standard uses the MPEG-2 Program Stream

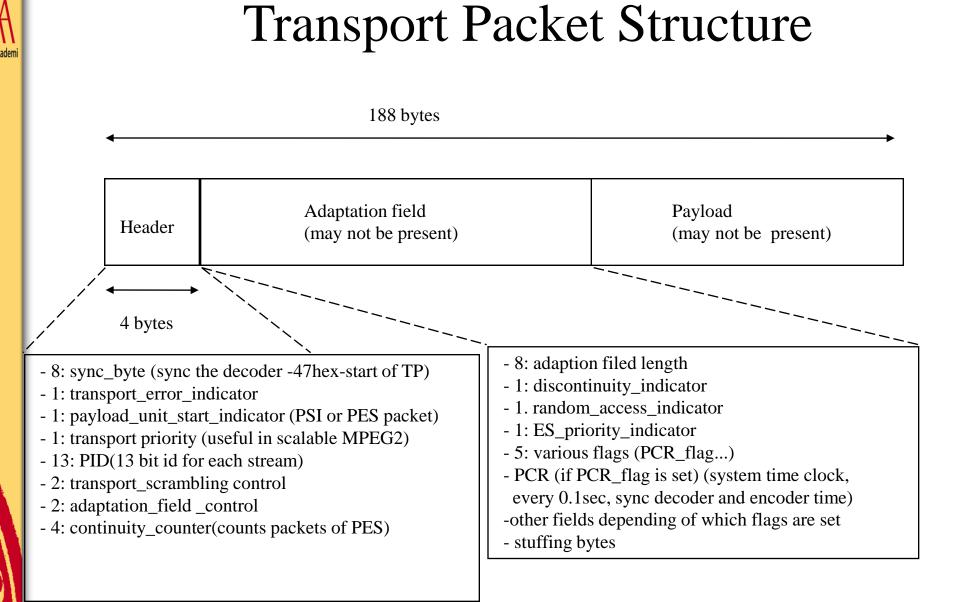


Transport Stream

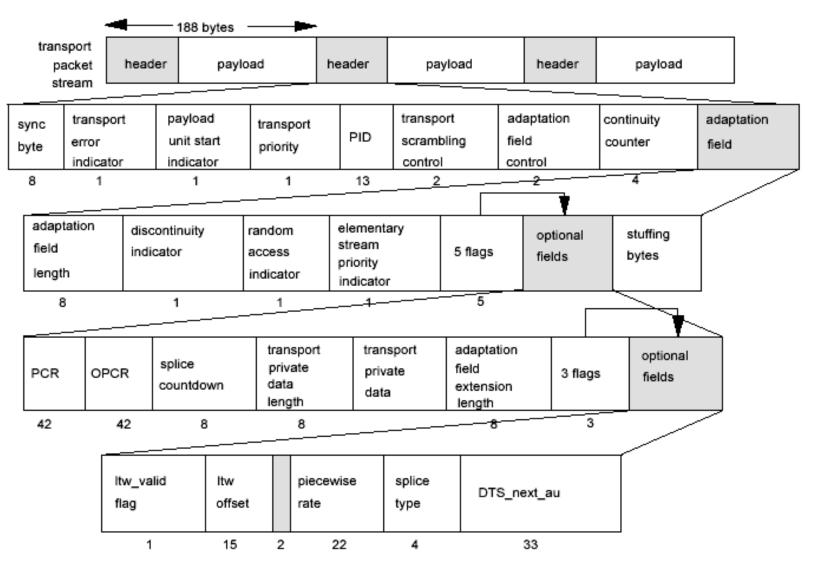
- Multiplexes various PES into one stream along with information for synchronizing between them
- Short, fixed length packets 188 bytes (4 byte header + adaptation field or payload or both)
- Constraints for forming transport packets:
 - First byte of PES packet must be first byte of transport packet payload
 - Each transport packet must contain data from only one PES packet

Role of transport stream

- General bit-stream that transports all programming information
- Transports all the information that a particular service provider transmits (on a certain frequency)
- Minimize processing effort in order to
 - Retrieve coded data from one stream
 - Extract transport stream packets of one or more programs, from one or more transports and output a new transport stream
 - Enable to transport a program stream over a lossy environment, then recover a valid identical stream.



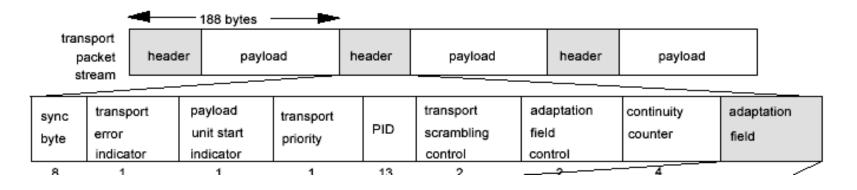
Overall transport stream



ademi

A ademi

Transport stream header



Sync byte – always hex 47 (bin 1000 1111) Transport error – error during transport Payload start (PES or PSI data) Transport priority PID (13 bits : dec value 0-8192, hex 0-1FFF) Transport scrambling (only payload): 0 or 1,2,3 Adaption: 1: P, 2: A, 3: A, P Continuity pointer: Increases modulo per PID basis

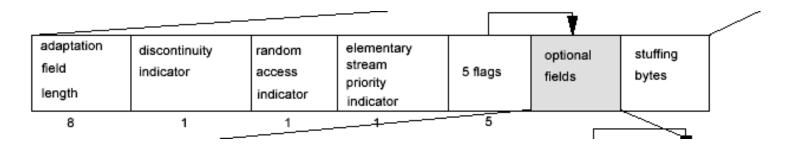


PID values

0	Program assocation table (PAT)
1	Conditional access table (CAT)
2 to F	Reserved
10	Network information table
11	Service description table (SDT), bouquet information table (BAT) and stuffing table (ST)
12	Event information table (EIT) and stuffing table (ST)
13	Running status table (RST) and stuffing table (ST)
14	Time/date table (TDT), time offset table (TOT) stuffing table (ST)
15 to 1F	Reserved for future use
20-1FFE	Video / audio / private data
IFFF	NULL packets

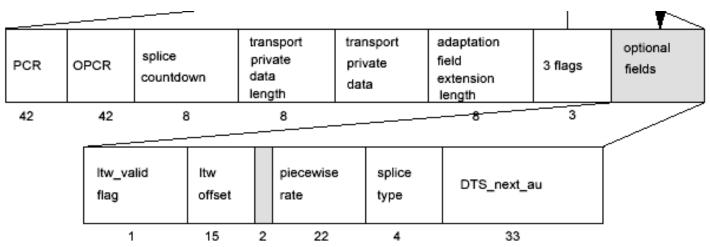


Adaptation field (1)



Field length Discontinuity indicator Random access indicator – helps random access Elementary stream priority (e.g. Video Intracoded slice) Stuffing bytes – fill the transport packet to 188 bytes





Program clock reference – intended time of arrival Spliced – signed counter for splicing Private data length – up to transport Extenstion length

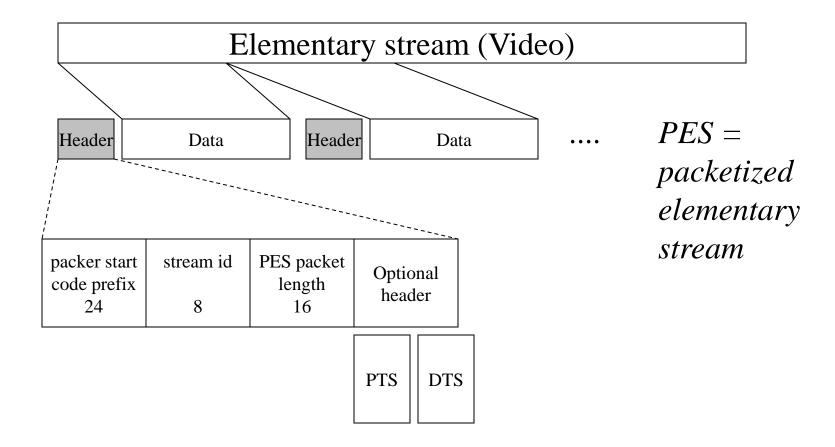
ademi



Packetized Elementary Stream (PES)

- Result of the packetization process
- The payload is the data bytes taken sequentially from the original elementary stream
- No specific format for forming the PES packet
 - Entire video frame in one PES packet (but need variable size frames)
 - Fixed size packets
 - PES headers distinguish PES packets of various streams and also contain timestamp information

PES and Elementary streams



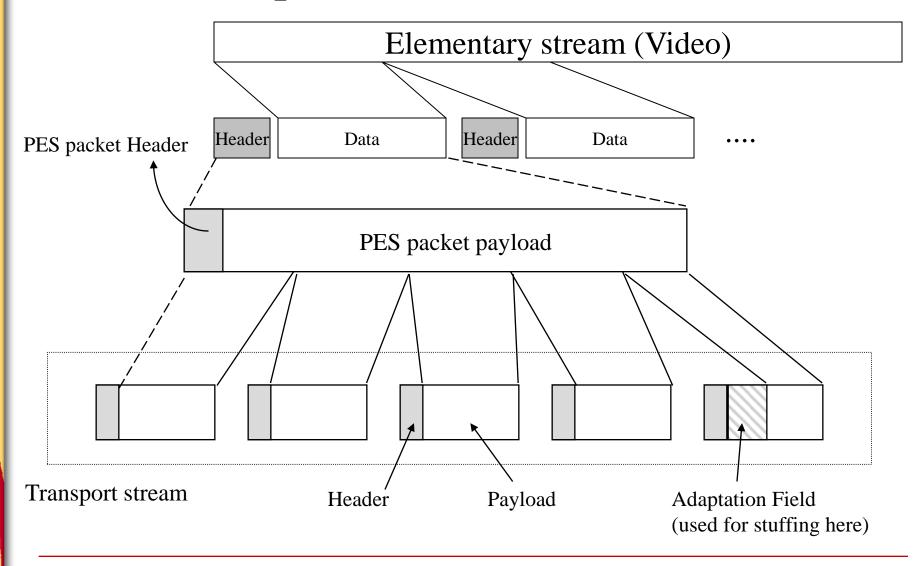
ademi



Syncronization

- In PES
 - Presentation Time Stamp (PTS)
 - when an access unit should be displayed in the receiving end
 - at least every 100 ms
 - Decoding Time Stamp (DTS)
 - When it should be decoded (but presented later)
- Program Clock Reference (PCR)
 - 33 bit value, update frequency 90 kHz
 - Used for syncronizing receiver and transmitter
 - Per program, but several programs may share one common clock reference

Transport Stream Generation



ademi



Program Specific Information (PSI)

PSI transport packets - used by decoder to learn about the transport stream

- Program Association Table (PAT)
 - Contains complete list of all programs in the transport stream along with the PID for the PMT for each program
 - Transmitted in transport packets with PID 0
 - Program number 0 point to the NIT
- Program Map Table PMT
 - contains the PID for each of the channels associated with a particular program



Program Specific Information (cont.)

- Network Information Table NIT
 - Optional and contents are private(not part of MPEG standard)- can be used to provide useful information about the physical network such as channel frequencies, service originator and service name
 - Conditional Access Table CAT
 - must be sent when the elementary stream is scrambled
 - provides details of the scrambling system in use and provides the PID values of the transport packets that contain the CA information (exact format for this information is not specified)



PSI Data

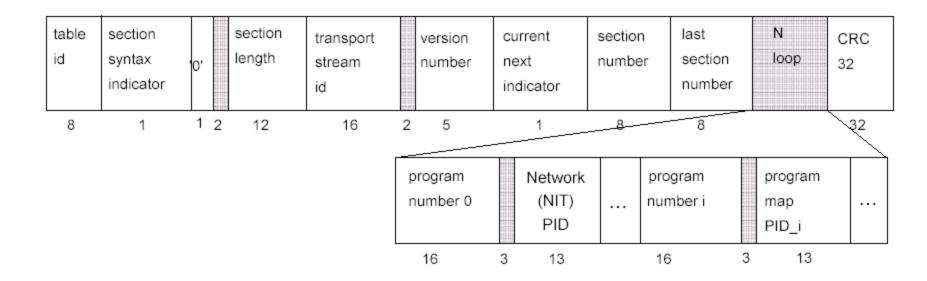
The PSI data provides information to enable automatic configuration of the receiver to demultiplex and decode the various streams of programs within the multiplex.

Important

- Program Association Table (PAT)
- Conditional Access Table (CAT)
- Program Map Table (PMT)
- Network Information Table (NIT)



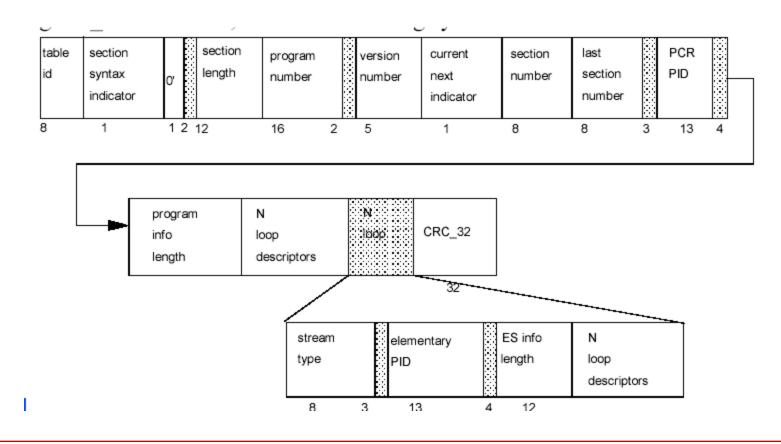
Program association table – TS PID=0



22



Program map tables – TS PID=from PAT





Network information table

Program association table (PAT) PID: hex 0

Program 0	NIT PID: hex 33	
BBC I	PID: hex 320	
BBC 2	PID: hex 200	
Channel 4	PID: hex 220	
Channel 5	PID: hex 235	
etc.	etc	

Program map table (PMT) of Channel 4: PID: hex 220

PCR_PID	PID: hex 218
Video	PID: hex 110
Audio English	PID: hex 121
Audio Spanish	PID: hex 115
ECM	PID: hex 108
etc.	etc

Aademi

Network information / Finland

A	yle TV1 Yle TV1	yle TV2 Yle TV2	yle TEEMA Yle Teema	yle FEM Yle Fem	AVA AVA	NUOMI* SuomiTV	yle PUHE Yle Puhe (radio)	yle klassinen Yle Klassinen (radio)	yle Mondo Yle Mondo (radio)		
В	MTV3	Nelonen Nelonen	SUB	JIR Jim	ESTRADI	Adult TV	MTV3 MAX	MTV3 Juniori	MTV3 Leffa	URHO**	
С	5	Iskelmä/ Harju&Pöntinen	CANAL+ First	CANAL+ SERIES	CANAL+ URHBLU CANAL+ Urheilu	CANAL+ Aitio	Disney Channel	4 PR0 1 Nelonen Pro 1	4 PR0 2 Nelonen Pro 2		CANAL+ MM- kiekko 24/7

F yle HD MTV3 HD

B-MUX

PID lista

Voimesse 27.3.2012 alkaen

Service D	40	209	97	257	241	65	177
Service name	MTV3	MTV3 MAX	Sub	MTV3 Juniori	MTV3 Leffa	Nelonen	Jim
Service provider	MTV Oy	MTV Oy	SuBTV Oy	SubTV Oy	SubTV Oy	Sanoma Television Oy	Sanoma Television
LCN	3	40	8	43	42	4	9
PMT PID	258	264	257	260	281	258	259
PCR PID	305*	304*	353*	354*	355*	512*	516*
ECM PID PlusTV (Conex)		1281		1280	1282		
ECM PID TV Vilhde (Conex)							
ECM PID TV Vilhde (Anjalankoski, Kruunupyy, Jou	tseno, Haapav	esi, Vuokatti, H	(oli) (Conex)				
ECM PID TV Vilhde (Tervola) (Conax)							
ECM PID PlusTV (Viaccess)		1310		1311	1312		
EMM PID PlusTV (Conex)		192		192	192		
EMM PID TV Vilhde (Conex)							
EMM PID PlusTV (Viaccess)		195		195	195		
Components							
Video	305	304	353	354	355	512	516
Audio	38	560	609	610	611	650	690
Audio	82					658	
Teletext	5010	5010	5011		5010	5012	5012
DVB Subtitie	1073	1072	1121	1122	2310	2001	
DVB Subtile	1074				2311		
Private data							
Private section							

Source www.digita.fi

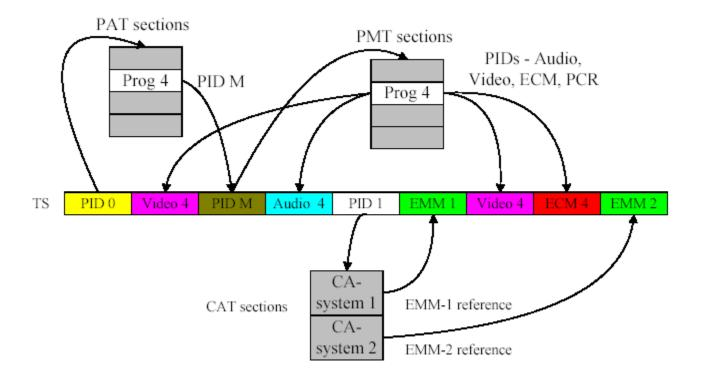


Network information / Finland

Päivitetty 24.2.2012	Kanava	nippu A	Kanava	nippu B	Kanava	nippu C	Kanava	nippu E	Kanava	nippu F	Digitan omistamien
Pääasema ja täytelähetin	kanava- numero	keski- taajuus (MHz)	pääasemien koordinaatit leveys,pituus								
Ylitornio, Ainiovaara	30	546	37	602			57	762			6.6.2008 alkaen
Pello, Ratasvaara	49	698	53	730							
Ranua, Leppiaho	32	562	36	594							
Turku	51	714	54	738	57	762	60	786	49	698	60 as. 22 min 22 as. 20 min
Korppoo	40	626	47	682	34	578	27	522			
Kustavi, Viherlahti	51	714	54	738	57	762	60	786			
Loimaa	56	754	47	682	25	506	52	722			
Parainen, Houtskari	40	626	47	682	34	578	27	522			
Salo Isokylä	26	514	45	666	47	682	33	570			
Uusikaupunki, Orivo	22	482	26	514	24	498	31	554			
Vaasa	38	610	37	602			57	762			63 as. 12 min 21 as. 32 min
Vuokatti	30	546	52	722	56	754	59	778			64 as. 07 min 28 as. 15 min
Hyrynsalmi	40	626	44	658	34	578					
Hyrynsalmi, Kypärävaara	40	626	44	658	24	498					
Hyrynsalmi, Paljakka	22	482	27	522	46	674					
Kajaani, Pöllyvaara	30	546	52	722	56	754					
Kuhmo, Haukela	34	578	40	626	35	586					
Kuhmo, Lentiira	24	498	32	562	42	642					
Kuhmo, Niva	23	490	25	506	49	698					
Paltamo, Kivesvaara	26	514	39	618	49	698					
Puolanka	42	642	45	666	47	682	43	650			
Ristijärvi	22	482	25	506	47	682					
Ylläs	30	546	36	594							67 as. 34 min 24 as. 13 min



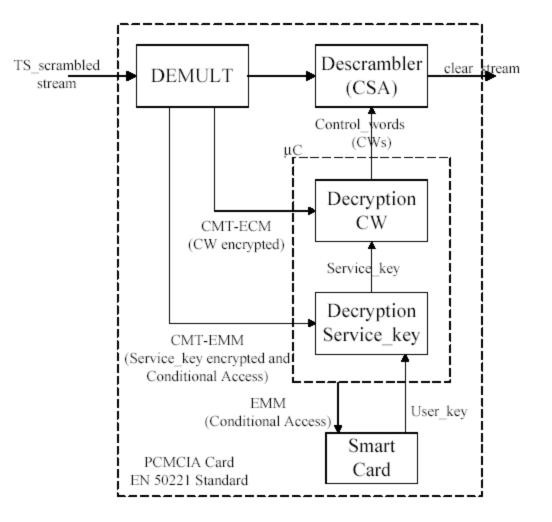
PAT -> PMT -> PES







Descrambling transport stream

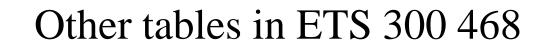


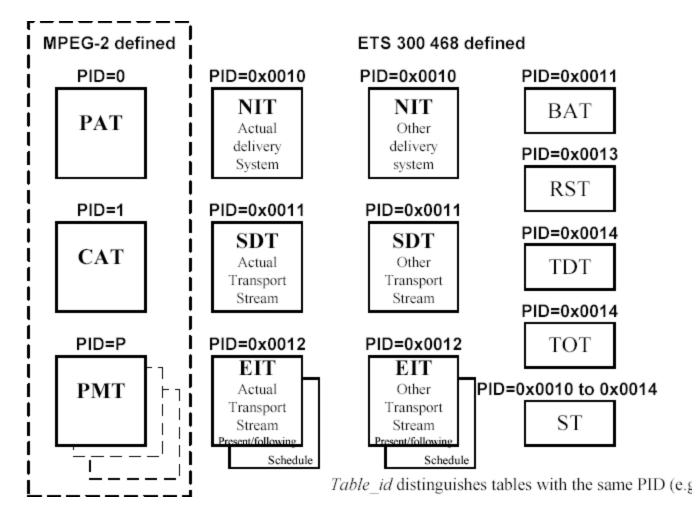


Other tables in ETS 300 468

Network information table (NIT) - Information on physical network Bouquet association table (BAT) – List of services for bouquet (EPG) Service description table (SDT) – Service provider names etc. Event information table (EIT) – Information on events, start times etc Running status table (RST) – Status of an event Stuffing table (ST) – Invalidates old data Time and date tables (TDT) – Information abount present time and date

Time offset tables (TOT) – Information on local time

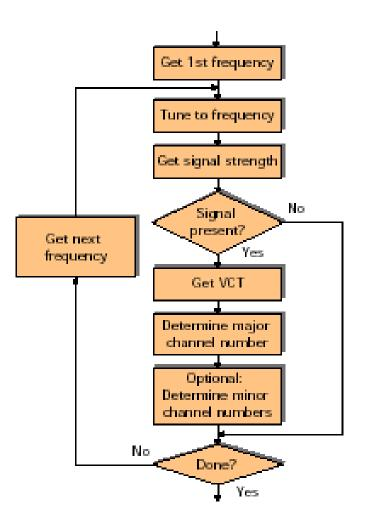




ademi

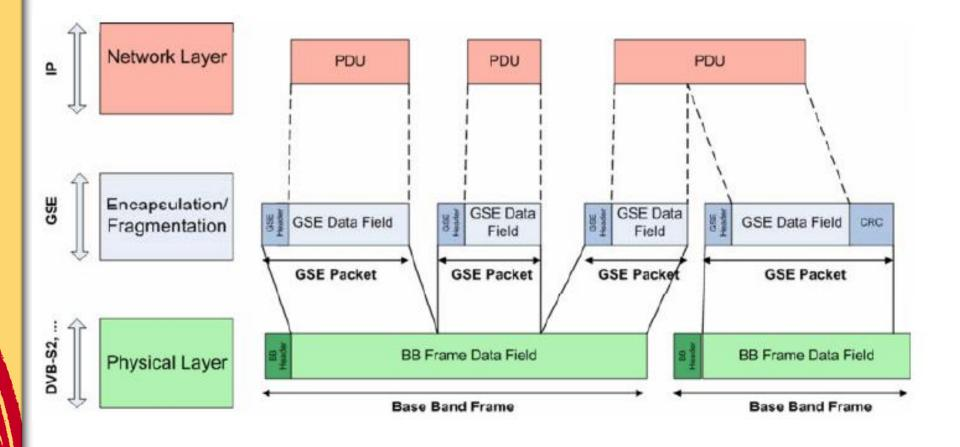


Autotuning





General Streaming Extension (GSE)





Integrated Video, Audio and Data

- MPEG-2 systems layer provides us with a standardized method of providing integrated video, audio and data services
- Currently programs consist of primarily one video channel and possible multiple audio channels
- The data streams are used only to broadcast program related data, like close captioning
- Multiple video streams for the same program (different camera shots of a football game!!)



Integrated Video, Audio and Data (cont.)

- Interactive broadcasts news broadcast with related URL
- Data download (non interactive) create PES stream from the data to be broadcast, split into transport packets, use MPEG-2 system layer to generate either a seperate Program stream (channel with data only) or associate the data PES with another Program stream (-viewing news broadcast automatically dumps the daily newpaper on your computer...)



Integrated Video, Audio and Data (cont.)

- Interactive internet type data can be inserted in MPEG-2 transport
 stream without affecting any other data, you will still be MPEG-2
 system compliant, it is upto the decoders to figure out if they can
 handle the data or not (TV v/s PC- we can use the same broadcast)
- Interactive internet type data must be a "program" and not part of another program - therefore decoder must be capable of tuning to two programs



Sources

European Telecommunications Standards Institute (Sophia Antipolis, France)



Digita, Finland



MPEG-2 Profiles

The profiles are specific subset of the bit stream syntax in the MPEG-2 standard (profile-P@level-L):

• **Main Profile** was designed to accommodate most initial applications of MPEG-2, in terms of both functionality requirements and cost constraints

• **High Profile** has more functionalities thn Main Profile; allows SNR, spatial and an additional type of scalability giving high quality picture quality when all features are utilized in the decoder

• **Simple profile** is intended for low cost applications; no B-pictures (8 Mbits of memory required)

• **Spatial Scalable Profile** can provide two layer coding with different resolutions on layers (low resolution reproduction and combination gives full-resolution reproduction)

• **SNR Scalable Profile** provides layers with the same pixel resolution by different picture quality (quantization level); the first stream gives a reasonable picture quality and the other stream gives a refinement to the fisrt stream reproduction

38

aden



MPEG-2 Levels

A level is a defined set of constraints imposed on the parameters of the MPEG-2 bit stream (profile-P@level-L):

• **Main Level** is to be used by initial applications of MPEG-2. Upper bounds of the sampling density correspond to CCIR601 picture format: 720 x 576 (PAL, 25 Hz) or 720 x 480 (NTSC, 30 Hz)

• **High Levels** are intended for HDTV systems. The High Level supports 1920 pixels per line (1920 x 1152), and the High- 1440 Level 1440 pixels per line respectively (1440 x 1152)

 Low Level corresponds to the quarter-CCIR601 picture format (SIF)

٨			Profiles							
ademi	Lev	vels	SNR	Spatial	High	Multiview				
idemi			4:2:0	4:2:0	4:2:0;4:2:2	4:2:0				
	Enhancement				1920 X 1151/60	1920 X 1151/60				
		Lower			960 X 576/30	1920 X 1151/60				
	High	Bitrate			100, 80,25	I 30, 50, 80				
		Enhancement		1440 X 1152/60	1440 X 1152/60	1920 X 1152/60				
	High-1440	Lower		720 × 576/30	720 × 576/30	1920 × 1152/60				
		Bitrate		60, 40, 15	80, 60, 20	100, 40, 60				
		Enhancement	720 X 576/30		720 × 576/30	720 × 576/30				
	Main	Lower			352 X 288/30	720 × 576/30				
		Bitrate	15, 10		20, 15, 4	25, 10, 15				
		Enhancement	352 × 288/30			352 X 288/30				
	Low	Lower				352 × 288/30				
		Bitrate	4, 3			8, 4, 4				



MPEG-2 Profiles & Levels

	Profile @ Level	Resolution	Maximum Frame Rate	Sampling	Rate	Comments
	SP@LL—Simple Profile @ Low Level	176x144	15	4:2:0	96Kbps	Wirelesshandsets
	SP@ML—Simple Profile@Main Level	352x288 320x240	15 24	4:2:0	384Kbps	PDAs
S	MP@LL—Main Profile @ Low Level	352x288	30	4:2:0	4Mbps	Set-top boxes
i Levels	MP@ML Main Profile @ Main Level	720x480	30	4:2:0	15Mbps; limited to 9Mbps for DVDs	DVD
Profiles @	MP@H-14—Main Profile @ High 1440	1080i with 1440 pixels/line or 720p with 1280 pixels/line	1080i: 30 or 720p: 30	4:2:0	60Mbps; limited to 25Mbps for DV tape	HDV Potential to move to tape-based at 50Mbps
MPEG-2	MP@HL—Main Profile @ High Level	1080i with 1920 pixels/line or 720p with 1280 pixels/line	1080i: 30 or 720p: 60	4:2:0	80Mbps; limited to 19Mbps for over-the-air	ATSC 1080i 720p60
ŝ	422P@LL—4:2:2 Profile @ Low Level					
Table	422P@ML—4:2:2 Profile @ Main Level	720x480	30	4:2:2	50Mbps	Sony IMX using I-frame only
2	422P@H-14—4:2:2 Profile @ High 1440	1080i with 1440 pixels/line or 720p with 1280 pixels/line	1080i: 30 or 720p: 60	4:2:2	80Mbps	Potential future MPEG-2- based HD products from Sony and Panasonic
	422P@HL—4:2:2 Profile @ High Level	1080i with 1920 pixels/line or 720p with 1280 pixels/line	1080i: 30 or 720p: 60	4:2:2	300Mbps	Potential future MPEG-2- based HD products from Panasonic